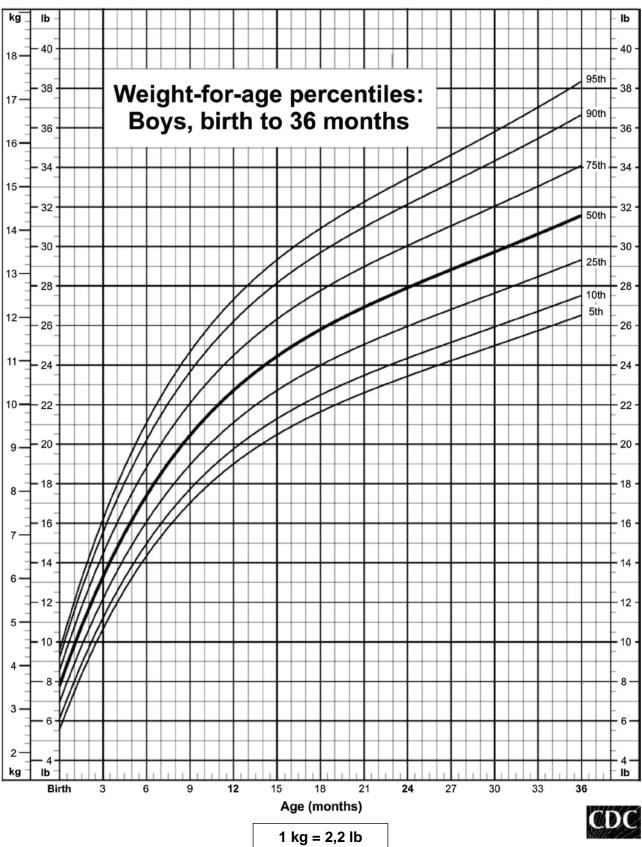
ANNEXURE A

QUESTION 2

CDC Growth Chart: United States



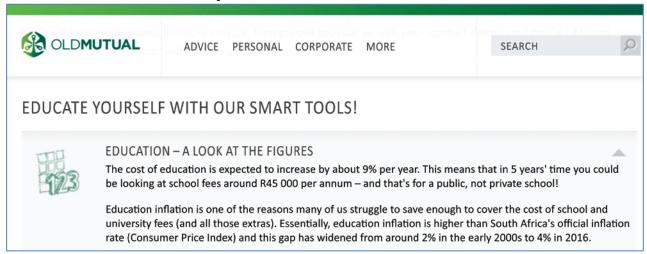
SAFER • HEALTHIER • PEOPLE

[Source: Developed by the National Centre for Health Statistics in collaboration with the National Centre for Chronic Disease Prevention and Health Promotion (2000). Published May 30, 2000]

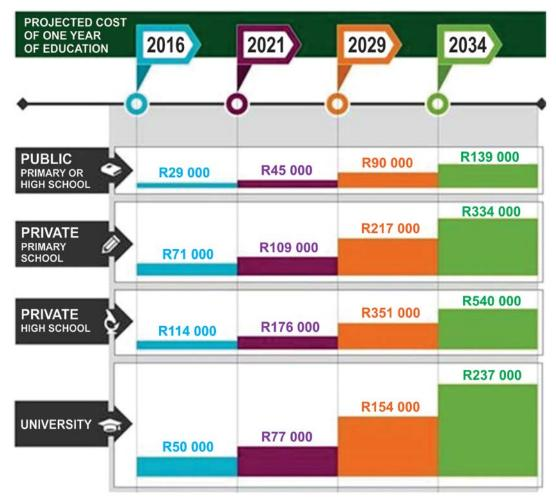
ANNEXURE B

QUESTION 2

Projection on the cost of Education



The graph below predicts the **average projected cost per year** for education in the years to come.



[Source: https://www.oldmutual.co.za/personal/education-planning]

E.g. The average cost of attending a Public Primary School or a Public High School in 2016 is R29 000 per year. For the purposes of the graph, the cost remains the same for 2017, 2018, 2019 and 2020.